LR300 and PT300 Opposed Mode Remote Sensor Pair



Datasheet





WARNING:

- Do not use this device for personnel protection
- Using this device for personnel protection could result in serious injury or death.
- This device does not include the self-checking redundant circuitry necessary to allow its use in personnel safety applications. A device failure or malfunction can cause either an energized (on) or de-energized (off) output condition.

Overview

The LR300 emitter and PT300 receiver are compact, totally encapsulated opposed mode remote sensors whose right-angle design, extremely small size, and excellent operating characteristics make them ideal for many sensing applications. Mounting and alignment are very simple, due to these sensors' wide field of view. The LR300 and PT300 easily mount in place by means of their through-mounting house and two #4 screws.

300 series sensors are fully encapsulated with hermetically sealed lenses to eliminate internal condensation, and have an extremely flexible, lowprofile 2-wire cable. Units may be washed down without damage.

The minimum object size required to break the beam of the LR300/PT300 opposed mode sensor pair is 1/8-inch.

Wiring Rules

- 1. Avoid running remote sensor cables in wireways together with power-carrying conductors.
- 2. Avoid running remote sensor cables through areas of known extreme electrical interference (electrical noise).
- Always use shielded cables and only connect the shield (or drain) wire at the amplifier.
- When splicing, never combine emitter and receiver wires into a common cable. The result is electrical crosstalk within the cable, which causes a lock-on condition of the amplifier.

Specifications

Range
Up to 2.4 m (8 ft) in opposed mode (see excess gain curve)

Effective Beam 3.6 mm (0.14 in) diameter

Operating Temperature -40 °C to +80 °C (-40 °F to +176 °F)

Emitter Characteristics Infrared, 880 nm

Construction

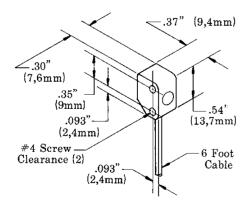
Totally encapsulated, hermetically sealed lenses. PBT polyester housing; NEMA 1, 3, 4, 12, and 13

Cable

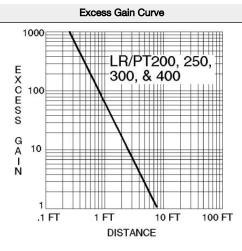
2 m (6.5 ft) unterminated low-profile 2-wire PVC cable, 9 m (30 ft) cables are available

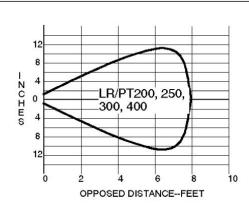
Dimensions

All measurements are listed in inches [millimeters], unless noted otherwise.



Performance Curves





Beam Pattern

Banner Engineering Corp Limited Warranty

Banner Engineering Corp. warrants its products to be free from defects in material and workmanship for one year following the date of shipment. Banner Engineering Corp. will repair or replace, free of charge, any product of its manufacture which, at the time it is returned to the factory, is found to have been defective during the warranty period. This warranty does not cover damage or liability for misuse, abuse, or the improper application or installation of the Banner product.

THIS LIMITED WARRANTY IS EXCLUSIVE AND IN LIEU OF ALL OTHER WARRANTIES WHETHER EXPRESS OR IMPLIED (INCLUDING, WITHOUT LIMITATION, ANY WARRANTY OF MERCHANTABILITY OR FITNESS FOR A PARTICULAR PURPOSE), AND WHETHER ARISING UNDER COURSE OF PERFORMANCE, COURSE OF DEALING OR TRADE USAGE.

This Warranty is exclusive and limited to repair or, at the discretion of Banner Engineering Corp., replacement. IN NO EVENT SHALL BANNER ENGINEERING CORP. BE LIABLE TO BUYER OR ANY OTHER PERSON OR ENTITY FOR ANY EXTRA COSTS, EXPENSES, LOSSES, LOSS OF PROFITS, OR ANY INCIDENTAL, CONSEQUENTIAL OR SPECIAL DAMAGES RESULTING FROM ANY PRODUCT DEFECT OR FROM THE USE OR INABILITY TO USE THE PRODUCT, WHETHER ARISING IN CONTRACT OR WARRANTY, STATUTE, TORT, STRICT LIABILITY, NEGLIGENCE, OR OTHERWISE.

Banner Engineering Corp. reserves the right to change, modify or improve the design of the product without assuming any obligations or liabilities relating to any product previously manufactured by Banner Engineering Corp. Any misuse, abuse, or improper application or installation of this product or use of the product for personal protection applications when the product is identified as not intended for such purposes will void the product warranty. Any modifications to this product without prior express approval by Banner Engineering Corp will void the product warranties. All specifications published in this document are subject to change; Banner reserves the right to modify product specifications or update documentation at any time. Specifications and product information in English supersede that which is provided in any other language. For the most recent version of any documentation, refer to: www.bannerengineering.com.

For patent information, see www.bannerengineering.com/patents.